

PDC-12400

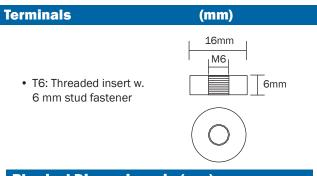
12 Volt 40.7 AH @ 20-hr. rate 38.0 AH @ 10-hr. rate

Rechargeable Sealed Lead Acid Battery PDC SERIES AGM DEEP CYCLE

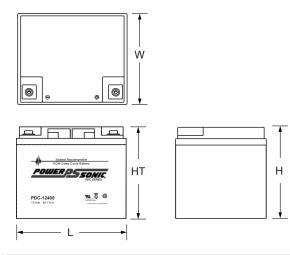








Physical Dimensions: in (mm)



L: 7.76(197) W: 6.50(165) H: 6.69(170) HT: 6.69(170)

Tolerances are +/- 0.04 in. (+/- 1mm) and +/- 0.08 in. (+/- 2mm) for height dimensions. All data subject to change without notice.

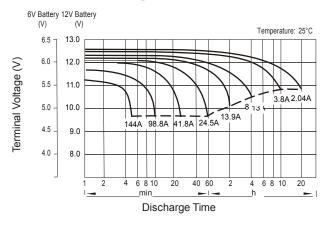
Features

- Absorbent Glass Mat (AGM) technology for superior performance
- Valve regulated, spill proof construction allows safe operation in any position
- Oversize negative plates and a specialized paste formulation provide true deep cycle performance.
- Special additives in the paste ensure superior performance in deep discharge situations.
- Power/volume ratio yielding unrivaled energy density
- Rugged impact resistant ABS case and cover (UL94-HB)
- Approved for transport by air. D.O.T., I.A.T.A., F.A.A. and C.A.B. certified
- U.L. recognized under file number MH 20845

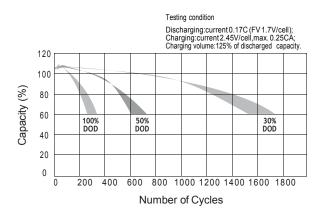
Performance Specifications

Nominal Voltage	s)
Nominal Capacity	
20-hr. (2.04A to 10.50 volts) 40.7	٩H
10-hr. (3.80A to 10.50 volts)	٩H
8-hr. (4.65A to 10.50 volts)	Η
5-hr. (6.67A to 10.20 volts) 33.3 /	٩H
1-hr. (24.5A to 9.00 volts)	٩H
15-min. (75.0A to 9.00 volts) 18.7	ΑH
Approximate Weight	g)
Energy Density (20-hr. rate) 1.35 W-h/in ³ (82.46 W-h)	/I)
Specific Energy (20-hr. rate) 14.25 W-h/lb (31.42 W-h/k	g)
Internal Resistance (approx.)	IS
Max Discharge Current (7 Min.) 114amper	es
Max Short-Duration Discharge Current (10 Sec.) 380 amper	es
Shelf Life (% of nominal capacity at 68°F (20°C))	
1 Month 9	7%
3 Months 92	L%
6 Months 83	3%
Operating Temperature Range	
Charge	C)
Discharge40°F (-40°C) to 140°F (60°	C)
Case ABS Plas	tic
Power-Sonic Chargers PSC-124000A	-C

Discharge Characteristics



Cycle Life in Relation to Depth of Discharge



Charging

Cycle Applications: Limit initial current to 11.4A. Charge until battery voltage (under charge) reaches 14.4 to 14.7 volts at 68°F (20°C). Hold at 14.4 to 14.7 volts until current drops to under 407mA. Battery is fully charged under these conditions, and charger should be disconnected or switched to "float" voltage.

"Float" or "Stand-By" Service: Hold battery across constant voltage source of 13.5 to 13.8 volts continuously. When held at this voltage, the battery will seek its own current level and maintain itself in a fully charged condition.

Note: Due to the self-discharge characteristics of this type of battery, it is imperative that they be charged within 6 months of storage, otherwise permanent loss of capacity might occur as a result of sulfation.

Chargers

Power-Sonic offers a wide range of chargers suitable for batteries up to 100AH. Please refer to the Charger Selection Guide in our specification sheets for "C-Series Switch Mode Chargers" and "Transformer Type A and F Series". Please contact our Technical department for advice if you have difficulty in locating suitable models.

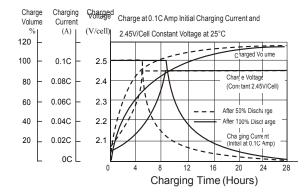
Contact Information



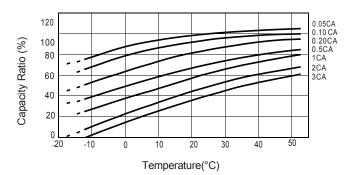
DOMESTIC SALES Tel: (08) 9562 3725 admin@phbatteries.com.au

© 2015. Power-Sonic Corporation. All rights reserved. All trademarks are the property of their respective owners.

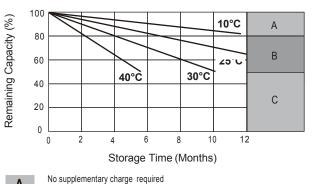
Charging Characteristics (Cycle Use)



Temperature Effects in Relation to Battery Capacity



Self-Discharge Characteristics





(Carry out supplementary charge before use if 100% capacity is required.)



Supplementary charge required before use. Optional charging way as below: 1.Charged for above 3 days at limted current 0.25CA and constant volatge 2.25V/cell. 2.Charged for above 20hours at limted current 0.25CA and constant volatge 2.45V/cell. 3.Charged for 8~10hours at limted current 0.05CA.



Supplementary charge may often fail to recover the capacity.

The battery should never be left standing till this is reached

Further Information

Please refer to our website www.power-sonic.com for a complete range of useful downloads, such as product catalogs, material safety data sheets (MSDS), ISO certification, etc..

www.powerhousebatteries.com.au Unit 1/2 Amesbury Loop Butler WA Perth 6036

