

PDC-12260H 12 Volt 26.0 AH @ 20-hr. rate 24.0 AH @ 10-hr. rate

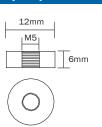
Rechargeable Sealed Lead Acid Battery
PDC SERIES AGM DEEP CYCLE



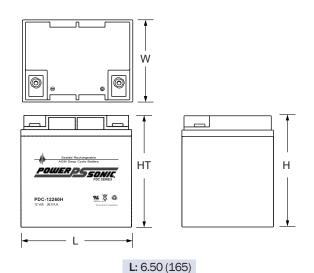


# Terminals (mm)

• T12: Threaded insert w. 8 mm stud fastener



## **Physical Dimensions: in (mm)**



Tolerances are +/- 0.04 in. (+/- 1mm) and +/- 0.08 in. (+/- 2mm) for height dimensions. All data subject to change without notice.

## **Features**

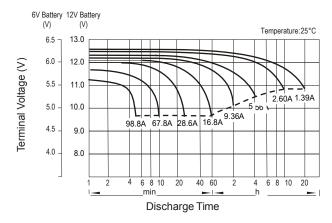
- Absorbent Glass Mat (AGM) technology for superior performance
- Valve regulated, spill proof construction allows safe operation in any position
- Oversize negative plates and a specialized paste formulation provide true deep cycle performance.
- Special additives in the paste ensure superior performance in deep discharge situations.
- Power/volume ratio yielding unrivaled energy density
- Rugged impact resistant ABS case and cover (UL94-HB)
- Approved for transport by air. D.O.T., I.A.T.A., F.A.A. and C.A.B. certified
- U.L. recognized under file number MH 20845

# **Performance Specifications**

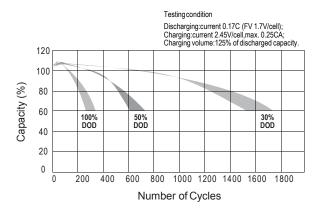
Nominal '	Voltage
Nominal Capacity	
	20-hr.
	10-hr.
8-hr.	(2.93A to 10.50 volts)
5-hr.	(4.21A to 10.20 volts)
1-hr.	(15.5A to 9.00 volts)
15-mir	n. (47.4A to 9.00 volts)
Approximate Weight	
<b>Energy Density</b> (20-hr. rate)	
<b>Specific Energy</b> (20-hr. rate)	
Internal Resistance (approx.)	
Max Discharge Current (7 Min.)	
Max Short-Duration Discharge Current (10 Sec.) 260.0 amperes	
<b>Shelf Life</b> (% of nominal capacity at 68°F (20°C))	
1 Mon	th
3 Months	
6 Mon	ths
Operating Temperature Range	
Charge4°F (-20°C) to 122°F (50°C)	
Discharge40°F (-40°C) to 140°F (60°C)	
Case ABS Plastic	

Power-Sonic Chargers ...... PSC-124000A-C

#### **Discharge Characteristics**



## Cycle Life in Relation to Depth of Discharge



## **Charging**

**Cycle Applications:** Limit initial current to 7.8A. Charge until battery voltage (under charge) reaches 14.4 to 14.7 volts at 68°F (20°C). Hold at 14.4 to 14.7 volts until current drops to under 260mA. Battery is fully charged under these conditions, and charger should be disconnected or switched to "float" voltage.

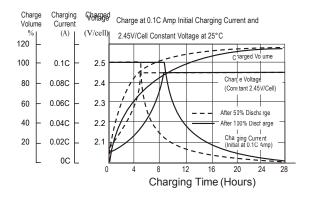
**"Float" or "Stand-By" Service:** Hold battery across constant voltage source of 13.5 to 13.8 volts continuously. When held at this voltage, the battery will seek its own current level and maintain itself in a fully charged condition.

**Note:** Due to the self-discharge characteristics of this type of battery, it is imperative that they be charged within 6 months of storage, otherwise permanent loss of capacity might occur as a result of sulfation.

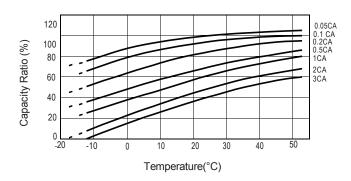
#### **Chargers**

Power-Sonic offers a wide range of chargers suitable for batteries up to 100AH. Please refer to the Charger Selection Guide in our specification sheets for "C-Series Switch Mode Chargers" and "Transformer Type A and F Series". Please contact our Technical department for advice if you have difficulty in locating suitable models.

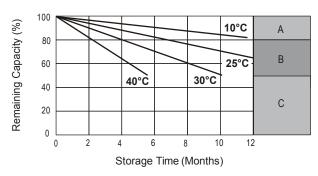
#### **Charging Characteristics (Cycle Use)**



# **Temperature Effects in Relation to Battery Capacity**



#### **Self-Discharge Characteristics**



No supplementary charge required (Carry out supplementary charge before use if 100% capacity is required.)

Supplementary charge required before use. Optional charging way as below: 1. Charged for above 3 days at limted current 0.25CA and constant volatge 2.25V/cell. 2. Charged for above 20hours at limted current 0.25CA and constant volatge 2.45V/cell. 3. Charged for 8~10hours at limted current 0.05CA.

C Supplementary charge may often fail to recover the capacity. The battery should never be left standing till this is reached

# **Further Information**

Please refer to our website www.power-sonic.com for a complete range of useful downloads, such as product catalogs, material safety data sheets (MSDS), ISO certification, etc..

#### **Contact Information**



#### **DOMESTIC SALES**

Tel: (08) 9562 3725 admin@phbatteries.com.au

#### www.powerhousebatteries.com.au

Unit 1/2 Amesbury Loop Butler WA Perth 6036

